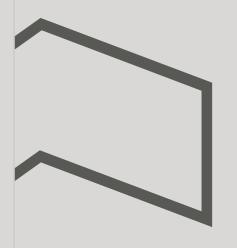
LEVEL

43 -45

THE PENTHOUSE COLLECTION

S L A T E

By Beedie/Living



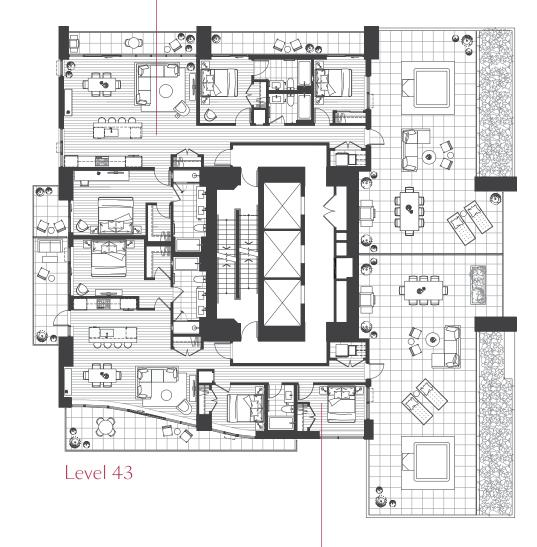
Floorplans



Sub Penthouse 1

3 BED + 3 BATH

INTERIOR: 1,556 SQ FT EXTERIOR: 1,368 SQ FT

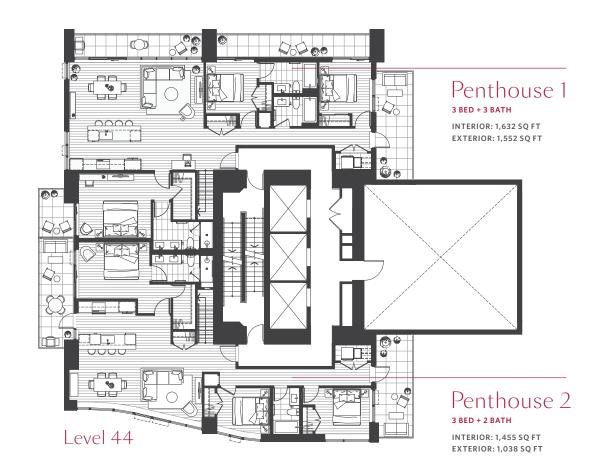


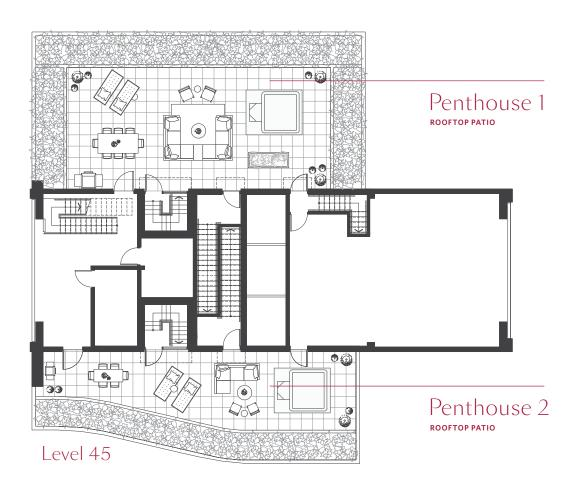
LEVEL

45 -45 Sub Penthouse 2

3 BED + 2 BATH

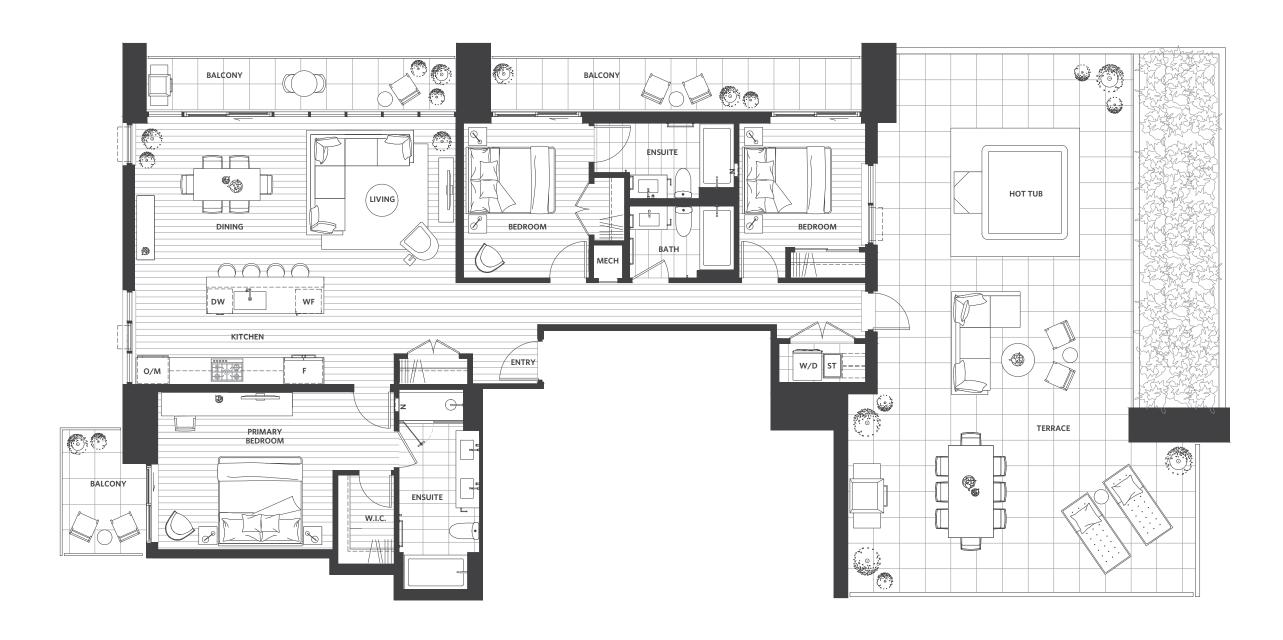
INTERIOR: 1,366 SQ FT EXTERIOR: 1,561 SQ FT






3 BED + 3 BATH

INTERIOR: 1,556 SQ FT EXTERIOR: 1,368 SQ FT







Sub Penthouse 2

3 BED + 2 BATH

INTERIOR: 1,366 SQ FT EXTERIOR: 1,561 SQ FT



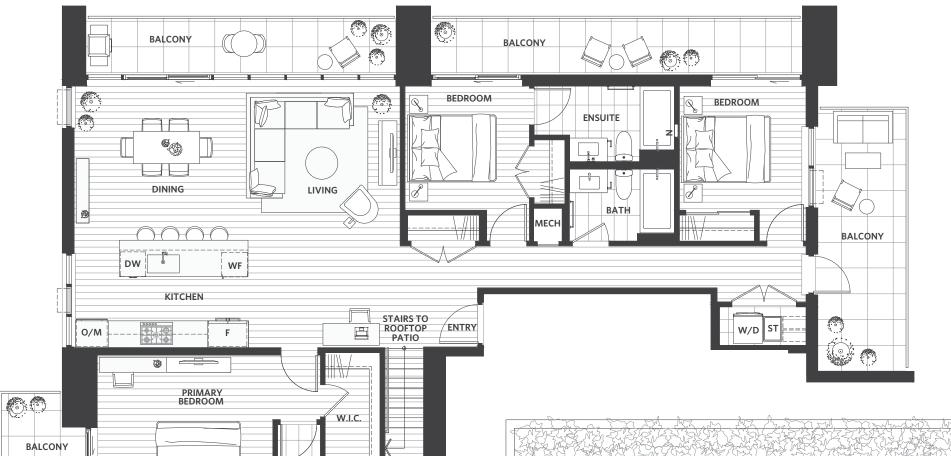




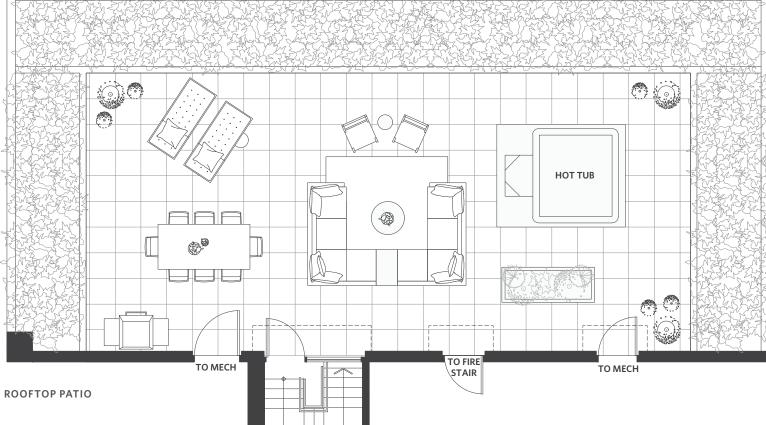
Penthouse 1

3 BED + 3 BATH

INTERIOR: 1,632 SQ FT EXTERIOR: 1,552 SQ FT



ENSUITE

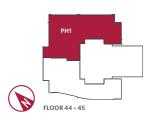


TO MAIN LEVEL

SlateByBeedie.com

MAIN LEVEL

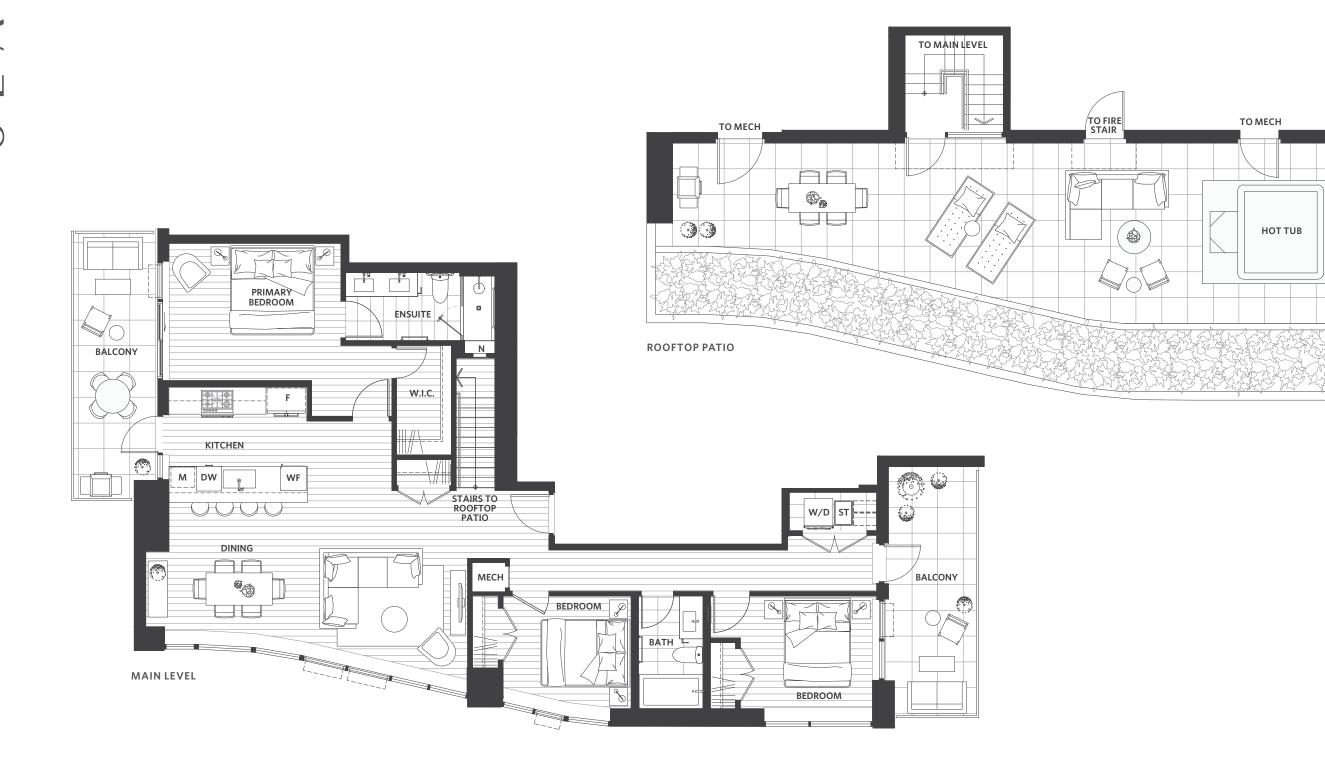
Marketing collateral such as floor plans, material specifications, and site conditions are solely for illustrative purposes only and may vary from the completed development. Dimensions, sizes, specifications, layouts and materials are approximate only and subject to change without notice. Sales and marketing by Beedie Living Realty Ltd. E. & O.E.



Penthouse 2

3 BED + 2 BATH

INTERIOR: 1,455 SQ FT EXTERIOR: 1,038 SQ FT







Forty-Five Storeys. Designed With Purpose.

A mastery of simplicity and intention emerge in a collection of homes by Beedie Living. Every inch is designed to be functional and to endure as you evolve, with elements throughout that make life easier. Bringing it all together is Beedie by Design — a promise to go above and beyond the ordinary to make your home truly special.

A Built-For-Good Community

- Envisioned by Beedie Living and built by Beedie Construction, an award-winning community builder with an over 65-year legacy of intelligent design and thoughtful details maintaining the highest level of craftsmanship
- · A forward-thinking collection of 341 one, two and three bedroom homes, including a selection of three-level concrete townhomes
- · Located in a quiet urban setting removed from the dissonance of the town centre, yet close to the world-class amenities of Brentwood

Rethink Design

- · Iconic 45-storey tower designed by DYS Architecture and Rafii Architects features a timeless façade with sleek metal panels, dramatically punctuated by two-storey white frames and culminating in a stepped summit
- Aluminum composite panelling to withstand any West Coast weather conditions
- · Elegant sky gardens add greenery to the urban cityscape
- \cdot Stunning water feature is a serene greeting for guests
- Growth, a four-piece public art installation by award-winning international sculptor Kambiz Sharif, is an inspirational reminder of the presence of nature and the passing of time
- · Built to LEED Silver standards to contribute to an environmentally conscious future

SlateByBeedie.com

Rethink Vitality

- · The Health Club:
- Professionally designed contemporary fitness centre features a welcoming reception area, making it feel like a private club
- Diverse range of top-of-the-line equipment so you can add variety to your workout routine
- Individual fitness pods allow personal workouts with your favourite exercise app
- Quiet studio space for yoga or tai chi looks onto beautiful Zen garden
- Outdoor area for stretching and free weights to take advantage of sunny days
- Thoughtful facilities support your workout, including washrooms, water stations and lockers

· The Great Room:

- Sophisticated indoor-outdoor lounge with fireplace and comfortable seating to gather with friends and neighbours
- Chef's kitchen with full-sized appliances to host private dinner functions
- Long-table dining to host special meals together
- Big-screen TV for sporting events
- Pool table for friendly competition among friends
- A movable wall can divide the space into two separate lounges

The Terrace:

- Individual lounge areas, including a sun lounge, create a sense of privacy
- Outdoor kitchen with two BBQ and wet bar areas

- Two cozy fireside lounges sheltered by trellises
- Two harvest tables for al fresco dining
- Urban agriculture garden plots
- Large lawn for games or relaxing fronts
 The Great Room's kitchen
- Creative children's playscape to inspire imaginations
- Verdant landscaping throughout provides an escape from the urban setting
- The Guest Suite: Hotel-like guest suite with private patio and kitchenette
- The Office: Co-working space and business centre with outdoor patio support your career growth

Rethink Luxury

- · Refined interiors by award-winning BYU Design
- \cdot Two beautifully curated colour palettes light and dark
- · Ceilings stretch up to 9'10" PH
- \cdot Durable laminate flooring flows throughout living areas
- · A/C for a comfortable climate year-round
- · Heat recovery ventilation (HRV) replaces stale air with fresh air while minimizing energy loss
- Washable antimicrobial air filters in airstreams for clean air quality throughout your home
- An elevated sense of entry with a solidcore 7' front door and quartz stone threshold /
- · Overheight 7' interior doors /

· High-performance floor-to-ceiling windows, acoustically treated for above-standard noise reduction /

- · Automatic roller blinds effortlessly achieve privacy and ambience PH
- Closet organizers and lighting in the primary bedrooms /
- · Wi-Fi-enabled touchscreen thermostat to program your ideal temperature
- · 27" Wi-Fi-enabled LG front-load washer and dryer
- LG Styler smart Wi-Fi-enabled steam closet with TrueSteam technology leaves garments wrinkle-free PH
- \cdot Sleek screwless cover plates on electrical outlets and light switches /
- Conveniently placed USB outlets in kitchen and primary bedroom
- · 1-year complimentary cable and internet from TELUS (with purchase of 2-year plan)

Kitchen

- Top-of-the-line European appliances for culinary perfection:
- Liebherr 36" fully integrated Frenchdoor refrigerator PH
- Miele 30" 5-burner gas cooktop PH
- Miele 30" 7 series PureLine convection wall oven PH
- Miele 30" slide-out hood fan PH
- Miele 24" 7 series speed oven/ microwave PH
- Miele 24" fully integrated dishwasher PH
- Liebherr 24" built-in under-cabinet wine cooler PH
- \cdot Dramatically patterned quartz countertops flow into matching backsplash
- · Waterfall edges for elegant cohesion /
- Minimalist two-tone, flat-panel, soft-close cabinetry with grey interior boxes /
- · Sleek, brushed-nickel cabinet pulls for a clean look
- · Magic corner cabinet storage* /
- · Utensil drawer and dividers for easy organization /
- \cdot Pullout garbage and recycling system /

- · Spacious pantry to efficiently store groceries and other kitchen items*
- Single-bowl, undermounted stainless steel sink, featuring a brushed faucet with pull-down sprayer
- · Under-cabinet LED strip lighting for precision tasks
- Pot lighting and dining pendant lights on a dimmer switch to control your atmosphere /

Bathrooms

- · Distinguished large-format porcelain tiles cover floors and walls
- Nuheat heated flooring in all bathrooms for year-round warmth underfoot PH
- · Minimalist two-tone, flat-panel, soft-close cabinetry with grey interior boxes /
- · Discreet chrome cabinet pulls
- Under-cabinet LED strip lighting with motion sensor is ideal for nighttime /
- · Mirrored medicine cabinet to house toiletries
- Top-cabinet divider aids organization in ensuite /
- · Undermount sink with single-handle stainless steel Grohe faucet
- · Convenient niche in standing showers /
- · Grohe chrome shower set with hand-held shower wand
- · Grohe ceiling-mount rainshower head in primary ensuite /
- · Shower pan with zero threshold and centre drain in primary ensuite /
- · Soaker bathtub in secondary bathroom or
- · High-efficiency toilet with soft-close seat and quiet flush
- · Rough-in for bidet in primary bathroom /

Outdoors

- · Spacious balconies extend living to the outdoors
- · Stunning private patios for versatile entertaining and lounging:
- Beautiful landscaping with lush plantings creates a heightened sense of privacy and escape PH

- Gas and water hookups for convenience PH
- 360 Hybrid Beachcomber hot tub with seating for seven takes relaxation to another level PH

SIATF

- Fitted for an outdoor kitchen of your choosing, or available as an upgrade PH
- · Lighting provides ambience at night /
- · Overheight screens between homes maintain privacy
- · Electrical outlets for additional convenience /

Beyond Home

- · Impressive triple-height lobby features a welcoming fireplace and lounge area
- Concierge service offers residents peace of mind and convenience
- · Integrated parcel boxes ensure deliveries remain secure in your absence
- · Three high-speed elevators for efficient comings and goings
- · Wi-Fi throughout common areas
- · Two parking stalls allow you to park your vehicles with ease PH
- · All parking stalls are electric vehicle-ready (208 V)
- · Three dedicated car-share stalls, with one allocated to Modo
- · Designated car wash area to clean your vehicle after local adventures
- Bike wash, repair station and trailer storage area support a cycling lifestyle
- · Resident and visitor bike racks
- · Storage locker to keep extra possessions and seasonal items secure
- · All access points are key fobbed
- · Security cameras in high-traffic areas
- · Experience peace of mind with a 2-5-10 warranty from Travelers Canada
- The Beedie Service Plus team ensures your expectations are exceeded throughout homeowner orientation, move-in and warranty periods

Sales and Marketing by



Forty-Five Storeys. Designed With Purpose.